

OVERVIEW

Use this procedure to link an entity for which you will be filing a renewal application.

Trigger

Perform this procedure prior to submitting an online renewal application.

Prerequisites

- Must have a Keystone account
- Must have the certificate number or EIN number for the entity
- Must have the entity's unique alpha-numeric code

Menu Path

Use the following menu path(s) to begin this transaction:

- Please go to: https://www.charities.pa.gov/#/page/default
- Use your Keystone credentials to login the system
- Follow the instructions to link an entity

Helpful Hints

- This process must be done ONLY for renewal online applications
- User will NOT need this process for new online applications



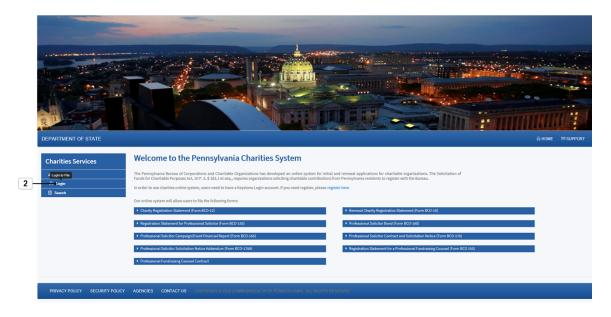
PROCEDURE

1. Start the transaction using the menu path or transaction code.

Open your web browser, please type the following web address:

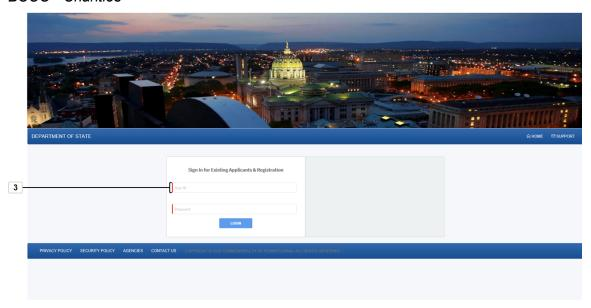
https://www.charities.pa.gov/#/page/default

2. Select Login button Login





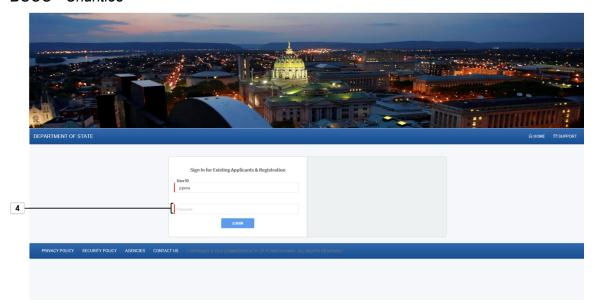
BCCO - Charities



Field	R/O/C	Description
Sign In for Existing Applicants & Registration	Required	Example: jcpena



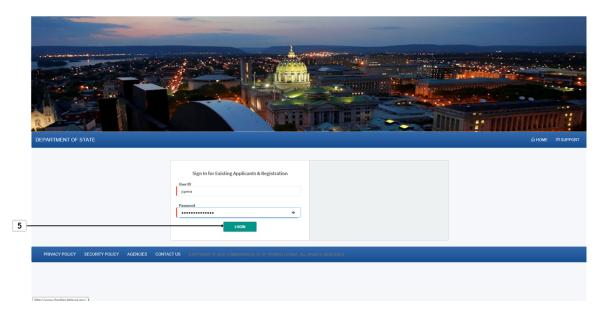
BCCO - Charities

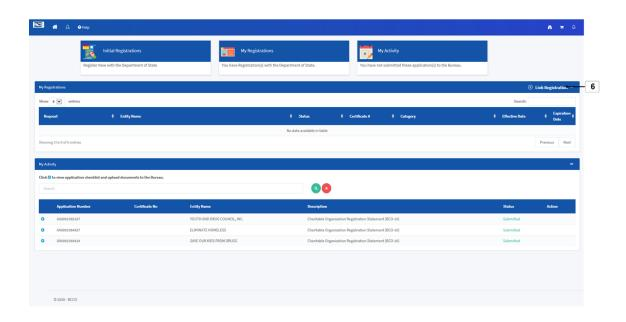


Field	R/O/C	Description
User ID	Required	Identification assigned to a user.
		Example: *****



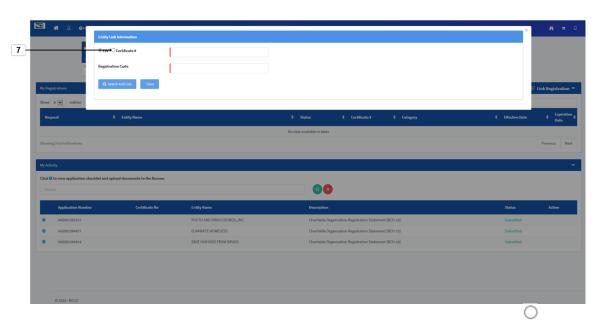
5. Click on the "Login" button LOGIN



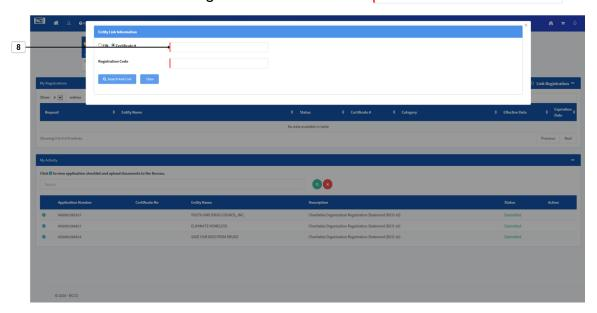




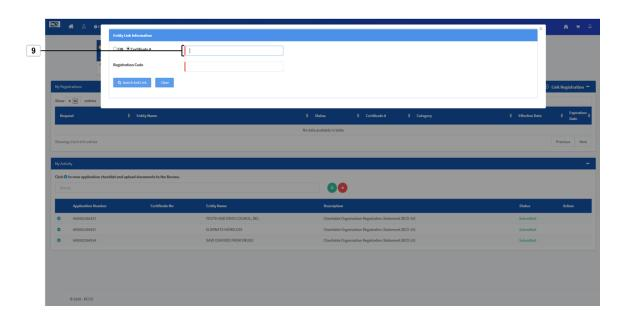
7. The user has two options. Please select radio button of your preference



8. Select the text box to the right of EIN/Certificate #



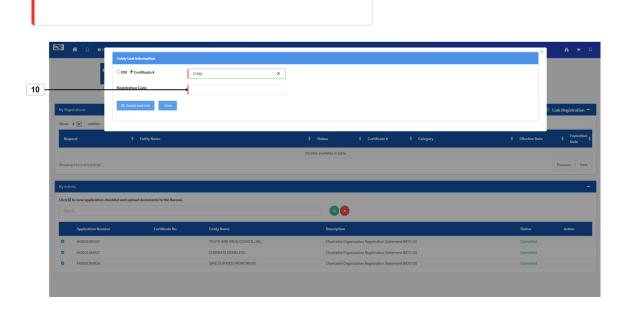


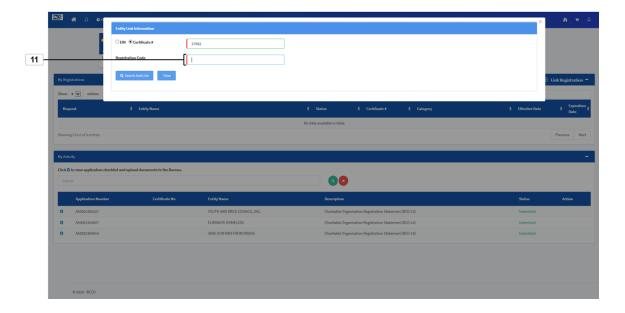


Field	R/O/C	Description
	Required	Example: 27662



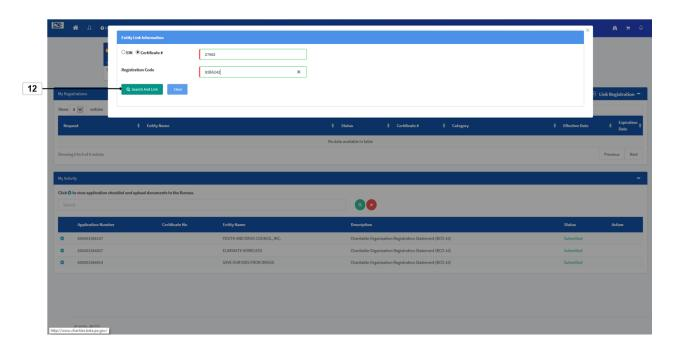
10. Select the Registration Code text box







12. Select the "Search And Link: button Q Search And Link





13. To exit, select the × on the upper right corner.

The Entity that you recently linked should appear in your dashboard

